





# Deliverable 7.11

# Peer reviewed paper on effect of bottom trawling on food and growth of flatfish

Due date of deliverable: month 48 (September 2016) Actual submission date: month 49 (October 2016)

Grant Agreement number:312088Project acronym:BENTHISProject title:Benthic Ecosystem Fisheries Impact StudyFunding Scheme:Collaborative projectProject coordination:IMARES, IJmuiden, the NetherlandsProject website:www.benthis.eu

Main Contributors:

Jan Geert Hiddink, Bangor University (Partner p, UB, United Kingdom)

Adriaan Rijnsdorp Tobias van Kooten Adriaan D. Rijnsdorp, Dienst Landbouwkundig Onderzoek (Partner 1a, IMARES, Netherlands)

> plus collaborators of the Trawling Best Practice Project

Jeremy Collie, Mike Kaiser, Simon Jennings, Ray Hilborn



# **DOCUMENT CHANGE RECORD**

Authors	Modification	Issue	Date
Rijnsdorp	Compilation of the manuscript in Deliverable format	1	28 October 2016

# **SUMMARY**

This deliverable is the result of the collaborative work carried out between BENTHIS and the Trawling Best Practice project addressing the question how bottom trawling may affect the productivity of fish stocks through indirect effects on the benthic food and habitat. In the BENTHIS DOW, this question was focused on the question how beam trawling affect the food of flatfish species in the North Sea. In this deliverable, we have broadened the scope to include all indirect effects on bottom dwelling fish species. The manuscript is accepted for publication by Fish and Fisheries. The conclusions of the paper are as follows.

Bottom trawling causes a high level of mortality to benthic fauna, especially emergent epifauna. In most cases, the indirect effects of bottom fishing on target fish species seem small compared with the direct effects. Historically, trawling may have modified habitat and reduced the carrying capacity. For fish species that depend on benthic epifauna for food and shelter, productivity and hence sustainable harvest may decline with increasing levels of bottom fishing disturbance. In some cases, these disturbance effects can be traced to changes in the feeding and growth of demersal flatfish. In most cases these indirect effects are small compared with the direct mortality cause by fishing. A likely possible explanation for this is that the distribution of fishing effort is very patchy—small fractions of fishing grounds are heavily fished, while large fractions are lightly fished or unfished. The indirect effects of bottom fishing are therefore also likely to be localized, for example to flatfish species living on vulnerable habitats. This would suggest that management measures that minimize the footprint of fishing will lead to higher yields than measures that spread fishing activity more widely and evenly across the seabed.

# **TABLE OF CONTENTS**

DOCUMENT CHANGE RECORD	3
SUMMARY	7
INTRODUCTION	12
MANUSCRIPT SUBMITTED TO FISH AND FISHERIES	13

# INTRODUCTION

This deliverable is the result of the collaborative work carried out between BENTHIS and the Trawling Best Practice project addressing the question how bottom trawling may affect the productivity of fish stocks through indirect effects on the benthic food and habitat. In the BENTHIS DOW, this question was focused on the question how beam trawling affect the food of flatfish species in the North Sea. In this deliverable, we have broadened the scope to include all indirect effects on bottom dwelling fish species. The manuscript is accepted for publication by Fish and Fisheries..

# **MANUSCRIPT SUBMITTED TO FISH AND FISHERIES**

#### Indirect Effects of Bottom Fishing on the Productivity of Marine Fish

Jeremy Collie<sup>1</sup>, Jan Geert Hiddink<sup>2</sup>, Tobias van Kooten<sup>3</sup>, Adriaan D. Rijnsdorp<sup>3</sup>, Michel J. Kaiser<sup>2</sup>, Simon Jennings<sup>4</sup>, *Ray Hilborn* 

<sup>1</sup>Graduate School of Oceanography, University of Rhode Island, Narragansett, RI 02882, USA, <sup>2</sup>School of Ocean Sciences, Bangor University, Menai Bridge, Anglesey, LL59 5AB, UK, <sup>3</sup>Wageningen Institute for Marine Resources and Ecosystem Studies, 1970 AB IJmuiden, The Netherlands, <sup>4</sup>Centre for the Environment, Fisheries and Aquaculture Science, Lowestoft Laboratory, Pakefield Road, Lowestoft, Suffolk, NR33 0HT, UK, <sup>5</sup>School of Aquatic and Fisheries Science, University of Washington, Seattle, WA 98195, USA

#### Abstract

One quarter of marine fish production is caught with bottom trawls and dredges on continental shelves around the world. Bottom-towed fishing gears kill between 20 and 50 percent of the benthic invertebrates in their path, depending on the gear type, substrate, and vulnerability of particular taxa. Emergent epifaunal species, which are particularly vulnerable to bottom fishing, stabilize the sediment and provide habitat for benthic invertebrates. We review evidence of the indirect effects of bottom fishing on fish production, to identify which habitats, fisheries, or target species are most likely to be affected. Recent studies have found differences in the diets of certain demersal species in relation to bottom-fishing intensity, thereby linking demersal fish to their benthic habitats at spatial scales of ~10km. Bottom fishing affects diet composition and prey quality rather than the amount of prey consumed; scavenging discarded bycatch makes only a small contribution to yearly food intake. Observations and modeling exercises suggest that flatfish may benefit from light trawling levels on sandy seabeds, while higher intensity trawling on more vulnerable habitats has a negative effect. Models also suggest that reduction of the carrying capacity of habitats by bottom fishing effort is very patchy—small fractions of fishing grounds are heavily fished, while large fractions are lightly fished or unfished. This patchiness, coupled with the foraging behavior of demersal fish may mitigate the indirect effects of bottom fishing on fish productivity. Current research attempts to scale-up these localized effects to the population level.

Keywords: otter trawl, beam trawl, scallop dredge, benthic disturbance, fish yield

#### Introduction

Demersal fisheries using otter trawls, beam trawls and scallop dredges are widespread on continental shelves and account for about one quarter of the world capture fisheries production (FAO 2009). These gears typically use heavy ground ropes and chains to drive fish from the seabed into nets; physical disturbance from such fisheries can cause significant changes in the seabed ecosystem. The ecological effects of bottom fishing with trawls and dredges on non-target benthic invertebrates have been summarized in review papers (Jennings and Kaiser 1998) and meta-analyses that quantify the mortality of benthic invertebrates in relation to fishing gear, depth, and sediment type (Collie *et al.* 2000; Kaiser *et al.* 2006). These studies found that the effects of bottom trawling on benthic invertebrates include reductions of biomass, diversity and body size, changes in the functional trait composition of the community, and that the effects are different between different gears and habitats.

These changes in the benthic ecosystems are conservation issues in themselves, but there is also ongoing concern that bottom fishing may impact the productivity of demersal fish species that depend on these habitats for food and shelter, such as cod, haddock and many species of flatfish (Auster and Langton 1999). Productivity is defined here as the rate of increase in the biomass of a fish population, and therefore directly relates to the potential yield of a fishery. For example, trawling may negatively affect prey availability, potentially leading to reduced food intake, body condition and therefore yield of fishes in chronically trawled areas. Removal of sessile epifauna, like sponges and corals, which provide refuges could also increase exposure of juvenile fish to predators. These indirect effects of trawling through changes in habitat and food availability occur next to the direct removal of target fish biomass that would occur with any fishing gear. For these indirect effects to be important, their negative effects on fish productivity would need to be larger than the effect of the release from competition caused by the reduction in fish stocks that any fishery causes. Here, we would like to assess how large the indirect effects of trawling on fish populations are, and whether they are important relative to the direct mortality of fish caused by exploitation.

We present a review of the indirect effects of bottom fishing on target species (mostly fish, but also crustaceans such as prawns and mollusks such as scallops). This review is structured around the main indirect mechanisms (Fig. 1) by which trawling could affect fish productivity. These are: by affecting 1) the habitat of the fish target species, 2) the abundance of fish predators of the target species, 3) the abundance of the prey of the target species, 4) through energy subsidies provided to the target species through discards and 5) through changes induced in primary productivity. We will examine the available modeled and empirical evidence in the literature, and use a heuristic model to compare the direction and magnitude of the indirect effects on habitat relative to the direct mortality. The effect of bottom trawling on the seabed depends on the habitat and the fishing gear that is used (Colle *et al.* 2000; Kaiser *et al.* 2006), while the effect on the productivity of a fish is likely to depend on its habitat requirement, diet and predators. The ultimate objective of this work is therefore to be able to predict which habitats, fisheries, or target species are likely to experience important indirect effects of bottom fishing. Throughout the remainder of the paper, we use the term bottom trawling generically for all mobile bottom-fishing gear, including beam trawls, otter trawls and scallop dredges.

## Effects of bottom trawling on biogenic habitat and fish refugia

Bottom trawls can affect habitat structure through the removal of sessile epifauna like soft corals, hydroids and sponges, and can cause changes in the sediment composition and relief. Such changes can reduce the amount of shelter available for fish, or the extent of suitable habitats (Auster and Langton 1999; Lindholm *et al.* 2014). Sessile benthic epifauna stabilize the sediment and provide three-dimensional structure to an otherwise two-dimensional seafloor. These epifaunal species also harbor benthic invertebrates, which are the prey of demersal fish species (see below). To varying degrees, these habitat features are sensitive to bottom trawling and dredging (Auster and Langton 1999).

Commercially important fish and shellfish species use benthic habitats in different ways and at different stages in the life cycle. Many studies show that fished species depend on these benthic habitat features that may be affected by bottom trawling, of which we give some examples here. Some pelagic species, such as herring *Clupea harengus*, have demersal eggs that require substrates with sufficient aeration to ensure development. Scallops and oysters require a gravel, shell or filamentous hydroid substrate for the settlement, attachment, and survival of their juveniles. Silver hake *Merluccius bilinearis* juveniles orient to sand waves to maintain a hydrodynamic advantage (Auster *et al.* 1997). The preference of many demersal fish and invertebrate species for complex habitats is thought to confer a survival advantage, especially for the vulnerable juvenile stages. Juvenile Atlantic cod, *Gadus morhua*, are most abundant on cobble substrates, where their mottled coloration makes them less visible to predators (Lough *et al.* 1989; Gotceitas and Brown 1993; Tupper and Boutilier 1995). As the cod age, habitat associations persist but become more facultative as their vulnerability to predation decreases with size (Gregory and Anderson 1997). Plaice *Pleuronectes platessa* densities correlated with the abundance of emergent tube-dwelling polychaetes, which are a valuable food source for plaice and sensitive to bottom trawling (Shucksmith *et al.* 2006).

Studies that directly relate bottom-trawling impacts to habitat use by fish are scarce and outlined below. A large-scale experiment was conducted on the northwest shelf of Australia to test the relative importance of inter-specific interactions, intra-specific interactions, and trawl-induced modification of benthic habitats in regulating the species composition of the fish community (Sainsbury 1991). The experiment consisted of sequentially closing two areas to bottom trawling, while leaving a third area open. The experimental results most strongly supported the benthic-habitat hypothesis, that trawl-induced modification of benthic habitats regulates the species composition of the fish community (Sainsbury *et al.* 1997). After five years of closure, the percent cover of benthic epifauna increased, along with the catch rate of two snappers. The cover of large sponges increased slowly, suggesting recovery times of decades. Laboratory experiments conducted by Lindholm *et al.* (1999) indicated higher survival of Atlantic cod in habitats with epifaunal cover. A follow-up modeling study linked trawling disturbance to be more pronounced when the cod stock was at low abundance, such that the available nursery habitat was not saturated. In this scenario, habitat disturbance would create an additional source of mortality on a depleted cod stock, which could delay its recovery.

In summary, there are many studies that show that fish rely on habitats that may be affected by trawling, but the number of studies that have explicitly studied the effect of bottom trawling on habitat availability for target fish species is very limited.

## Effects of bottom trawling on the predators of target species

In mixed-species fisheries, bottom trawls can reduce the abundance of predator species, thereby enhancing the productivity of prey species. Because bottom trawls are size selective, larger predator species have a higher catchability than smaller prey species. This size selectivity, combined with the fact that small species have higher intrinsic rates of increase than larger ones, means that prey species can indirectly benefit from fishing their predators. There are many examples of prey increases due to declining abundances of predatory fish stocks. In the open ocean ecosystem of the Central Pacific the abundance of small pelagic stingrays increased as the abundance of their large shark predators decreased (Ward and Myers 2005). Coinciding with an increase in fishing effort, the abundance of small fish steadily and significantly increased in absolute numbers over large parts of the North Sea while the abundance of large (predatory) species declined (Daan *et al.* 2005). Here we consider only the special case in which both predator and prey are caught by the same bottom fishing gear and the prey is a target species, while the predator is caught as a non-target or bycatch species. We will not consider effects that are simply the result of prey release as a result of predator exploitation. The section above showed that one of the main roles of seabed habitat is as a refuge from predation. If predators are fished down however, the presence of a habitat refuge may no longer be important. Below, we explore this phenomenon with simple models; first we examine the empirical evidence.

There are examples of trawl fisheries that catch the prey and predator simultaneously, but few of these studies have quantified the magnitude of such effects on the target, prey species. For example, in the Gulf of Mexico, shrimp fisheries have a large bycatch of red snapper, which prey on juvenile shrimp (Gallaway and Cole 1999). Sea stars prey on scallops and are also killed by trawls and dredges (Jenkins et al 2001). If their mortality per unit effort exceeds that of the scallops, the scallops would receive an indirect benefit. Another example of such a system is the otter trawl fishery for the Norway lobster *Nephrops norvegicus*, which has a large bycatch of their predator cod *Gadus morhua* (Valentinsson and Ulmestrand, 2008). Brander and Bennet (1986) modeled the interaction of cod and *Nephrops* in the Irish Sea. They predicted that the total value of cod plus *Nephrops* catch could be increased by reducing the fishing mortality rate on *Nephrops* and increasing fishing pressure on cod, thereby reducing predation mortality.

In summary, there is evidence that target species of fish and invertebrates benefit from reduced mortality when their predators are also captured by bottom trawls. The magnitude of this benefit depends on the relative catchability and rate of increase of prey and predator species. Prey and predator species are typically targeted by different fishing fleets with specific gears, such that the degree of overlap in mixed-species trawl fisheries amounts to bycatch of one species or the other.

# Effects of bottom trawling on fish prey resources

The effects of bottom trawling on the availability and quality of prey resources for fish predators have been inferred from a number of studies that have measured the diet composition of fish sampled from trawled areas and areas subjected to lower levels of trawl impact or across a gradient of trawl disturbance. The potential prey available to predatory fish can be altered in the short term through the carrion or displaced biota that occur as a result of the direct physical disturbance created immediately within the wake of towed bottom fishing gear. These short-term effects are covered in the next section and are distinct from the larger-scale consequences of fishing patches of seabed at the scale of 10s of km. At this scale, chronic and

frequent fishing can lead to wide-spread depletion of benthic invertebrate prey species (Hiddink et al. 2006; Hinz et al. 2009). This leads to the possibility that fish that occur within these prey depleted patches persist in a food impoverished environment for prolonged periods of time, particularly if their movement is limited. Furthermore, sporadic fishing within these areas my serve to retain the fish within these areas if they are attracted to the short-term pulses of carrion generated. The degradation of the prey resource could occur via three pathways: (1) a simple reduction in abundance and biomass of prey, (2) a reduction in prey energy density (J  $g^{-1}$  prey) or (3) an increase in energetic costs associated with foraging to maintain a constant level of stomach fullness and energy content.

A number of studies provide evidence to support different aspects of these pathways. LLoret et al. (2007) examined lipid content of the muscle tissue of red mullet Mullus barbatus and the prey availability in trawled and untrawled areas. They found that polychaete prey biomass and abundance was lowest in trawled areas and that the red mullet from these areas had lower lipid reserves and hence body condition. Similarly, Hiddink et al. (2011) found that the condition of plaice Pleuronectes platessa was negatively related to trawling frequency. The observed reduction in condition was explained by a reduced production of the infaunal invertebrates upon which the plaice feed. Importantly, Hiddink et al. (2011) were able to disentangle this observation from potential density-dependent changes in competition over food. While plaice were affected by the reduction in prey biomass, other more generalist species such as dab Limanda limanda or piscivorous species such as whiting Merlangius merlangus were not affected by the reduced benthic biomass in heavily trawled areas of the seabed. Smith et al. (2013) related differences in the abundance of benthic species to trawling intensity on gravel habitats of Georges Bank. The diets of haddock Melanogrammus aeglefinus and winter flounder Pseudopleuronectes americanus, both benthic feeders, reflected these differences in species composition. The most insightful study to date is that of Johnson et al. (2015) who showed that flatfish were able to maintain their stomach fullness despite the reduction of local prey biomass and abundance. However these fish had reduced body condition, which is most likely explained by the additional energetic costs of searching in a reduced prey field. Dell et al. (2013) also found differences in the composition of the diet of eight fish species between low and high fishing intensity areas in a tropical prawn fishery, and also found that stomach fullness did not differ between low and high trawling areas.

An alternative hypothesis, popular among fishermen, is that bottom trawling "farms the sea". Bottom trawling may benefit the small benthic invertebrates that form the food source for exploited flatfish by removing the large fauna that compete with small benthos for food and space (Rijnsdorp and Vingerhoed 2001). Bottom trawling would therefore have a positive effect on food production for species that eat small worms. A comparison of fish diets between a high- and low-trawling area in Monterey Bay found that the abundance of an opportunistic worm species was higher at high trawling, and that incidence of this important prey item in the diet of some flatfish species increased at high trawling (Engel & Kvitek, 1998). However, Jennings *et al.* (2002) found no change in the biomass of small infaunal polychaetes with chronic trawling and concluded that beam trawling disturbance does not have a positive or negative effect on their food supply for flatfish. Meta-analyses indicate that, while small benthic species increase in *relative* abundance in response to bottom trawling, on average all taxa decrease in *absolute* abundance (Collie et al. 2000, Kaiser et al. 2006). A modelling study by Hiddink *et al.* (2008) however indicated that the production of small invertebrate prey was low without trawling and maximal in areas that are trawled once to twice a year. Therefore, modelling suggests that bottom disturbance may improve the feeding conditions for species that feed on small invertebrates.

In summary, there is empirical evidence that shows that bottom trawling reduces the availability of food for commercial fish species, while there is little support for increases in food production at low trawling intensities. Fish feeding in disturbed areas appear able to maintain stomach fullness even as the composition and possibly the energy content of the prey varies.

## Energy subsidies generated by bottom trawling

The assemblage of potential prey available to predatory fish can be altered in the short term through the carrion or displaced biota that occur as a result of the direct physical disturbance created immediately within the wake of towed bottom fishing gear. The chemical cues released from the damaged tissue of biota in the trawl path and cues generated as the gear passes across the seabed (sediment clouds, noise from ground gear) attract fish from the surrounding area to feed on the carrion.

Although there have considerable improvements in the selectivity of some bottom trawls, the retention of by-catch of both fish and invertebrates remains a considerable challenge. The non-target fish species and benthic invertebrates that are retained in the net are discarded with variable survival thereafter, which depends on the configuration of the fishing gear and the prevalent environmental conditions (Kaiser and Spencer 1995). Offal that results from gutting the fish at sea is also discarded. In most places scavenging seabirds eat approximately 99% of the offal and 90% of the discarded roundfish (Garthe *et al.* 1996). Most of the other material that is discarded becomes available as a potential food subsidy to demersal fish and other scavengers (Garthe *et al.* 1996). In addition to the material generated from discarding of by-catches, bottom towed fishing gears also kill variable fractions of the benthic invertebrates that live on the seabed (generally around 20-50% (Collie *et al.* 2000, Kaiser *et al.* 2006)) and in addition may expose infaunal invertebrates that are normally unavailable to fish predators. For example, Rumohr and Krost (1991) reported the flesh of the clam *Arctica islandica* in the stomachs of cod collected in the vicinity of trawling activity, while (Link and Almeida 2002) found that longhorn sculpins *Myoxocephalus octodecemspinosus* fed on the tissues of scallops in areas subjected to scallop dredging. These large bivalve would normally not be available as a food source for these fishes. This material may be an important food source for scavenging fish and invertebrates if normal sources of food are limiting.

The food subsidies generated by towed bottom fishing gears flow to scavenging seabirds (Garthe *et al.* 1996), marine mammals and pelagic fish (Hill and Wassenberg 2000), demersal fish and benthic invertebrates (Groenewold and Fonds 2000). Studies have identified and/or quantified scavenging behaviour and increases in food consumption in relation to trawl disturbance in flatfish, gadoids, sharks, snappers, gurnards, sea scorpions, dragonets, nemipterids (Kaiser and Spencer 1994, 1996, Kaiser and Ramsay 1997, Groenewold and Fonds 2000, Hill and Wassenberg 2000). A single disturbance event from a beam trawl pass can generate enough food to meet the energetic requirements of local benthic scavenger populations for 5-21 days (Groenewold and Fonds 2000). These short-term effects can lead to higher concentrations of fish within the trawl path for a period of 24-72 h after the initial impact (Kaiser and Spencer 1994; Fonds and Groenwold 2000; Demestre et al. 2000). This section attempts to estimate the importance of this food subsidy for demersal fish species.

We assume that the physiological importance of scavenging on trawl catches depends on what fraction of the energy requirements of fish is made up by this scavenging activity. This importance is likely to depend on the following factors:

The frequency of trawling in an area;

- The attraction area over which a fish can detect an area of trawl disturbance;
- The capability of the fish to respond to and locate the trawl disturbed area;
- The amount of additional food a fish eats after a trawling event once in the trawled area;
- The suitability and energy density of the carrion or prey made available;
- The physiological processing time required to digest and assimilate the energy.

The frequency of trawling is routinely calculated from VMS records (Lambert *et al.* 2012), but the attraction area and the amount of discards eaten have only been quantified in a few studies. Studies that examined the importance of scavenging on trawl discards usually examine the abundance of fish and/or their stomach contents at different time intervals before and after experimentally trawling an area of one to tens of thousands of m<sup>2</sup>, and sometimes also in control areas (Kaiser and Spencer 1994; Kaiser and Ramsay 1997).

Here, we assume that attraction area can be estimated from the increase in the abundance of fish in the trawled area after fishing. For example, if the abundance of a fish in the trawled area increases by a factor three after trawling, then (if catchability remained constant), it can be assumed that fish immigrated from an area that was three times larger than the experimentally trawled area, and the distance over which fish are attracted therefore can be estimated. This assumes that *all* the fish from the adjacent area move into the trawled area.

We found five studies that examined changes in the abundance of five fish species (Kaiser and Spencer 1994, 1996; Kaiser and Ramsay 1997; Demestre *et al.* 2000; Groenewold and Fonds 2000), and three that examined the stomach contents of fish before and after trawling (Kaiser and Spencer 1994; Kaiser and Ramsay 1997; Groenewold and Fonds 2000) for ten fish species. From each of these studies, we extracted the time at which the fish were sampled relative to the experimental trawling, and their abundance or a measure of stomach fullness. Because we extracted values for different species of fish in different areas, all measures were standardized to the mean of all untrawled stomachs/abundances, either before trawling or in control areas, and log-transformed to centre no-responses around zero.

Fish stomach contents in the trawled areas increased to a peak that was 1.65 times greater than ambient stomach contents 20h after the trawl disturbance occurred and returned to their ambient stomach contents three days post trawl disturbance (Figure 2a). The total area under the curve represents the total amount of extra food eaten over the studied period and equals a subsidy of 1.16 relative to 'normal' stomach contents.

Fish that immigrated into the trawled area reached a peak in abundance that was 1.42 times the ambient abundance after 30h, and returned to ambient abundance within 3 days (Figure 2b). If we assume that fish do not leave the trawl disturbed area after they have reached satiation, the total area under the curve represents the total quantity of additional fish present over the studied period and equals an additional presence of 0.60 'normal' fish densities. The reported experimentally trawled areas had a width of 30-35m, this indicates that the attraction area is very small at around 0.6 times this width, c. 50m. These estimates of attraction area are in the same order of magnitude as values from the literature for baited cameras and traps (Sainte-Marie and Hargrave 1987; Groenewold and Fonds 2000; Bozzano and Sardà 2002), but much smaller than for seabirds, which range from 3 km to 8.5 km (Skov and Durinck 2001). Taken together, these values indicate that a trawled area supported 1.6 times the normal number of fish and that all fish present consumed 2.16 times the amount of normally ingested food. Our approach here

is very simplistic and is only aimed at giving an order of magnitude estimate of the importance of scavenging in the diet of these fish species.

The next step is to estimate how often a trawl passes within 50m of a fish over the course of a year. As the estimated attraction area is much smaller than the cell size that is generally used for estimating bottom trawling effort using VMS (>1 nm<sup>2</sup>), the vast majority of fish will not cross from one cell to the next in attraction to trawl paths, and the local trawling effort in a cell will therefore be the relevant effort for a fish. A typical trawling frequency for a cell will be once a year, while about 30% of the seabed will remain unfished, while some areas will be fished >10 times a year (Hiddink *et al.* 2006). If we assume that an area is trawled once a year, trawling effort is distributed homogenously in a cell, and tracks lie parallel, and are 50m wide, there would be at most two trawl tracks within the attraction area of a fish over the course of a year. As a fish can eat 2.16 times more than normally after trawling, trawling activity would be equivalent to a very modest 4.3 extra days of food, or 1.2% of their normal annual energy budget. If we use the actual distribution of bottom trawling effort in the North Sea in 2003 (Hiddink *et al.* 2006), this would translate into an extra 6.0 days of food for the average fish (interquantile range 0.13 – 6.2 days). This suggests that the contribution of carrion to the diet of fish is limited, even in the most heavily trawled areas.

It is not clear to what extent these short-term increases in food intake are offset by long-term decreases in the abundance of prey due to the trawl impact on invertebrates. Using a different approach, (Kaiser & Hiddink 2007) estimated that the production of carrion only compensates for 22% of the reduction in production at the seabed. However, if bottom trawling makes prey that are normally outside the limits of a predator's capabilities (such as large clams) available, bottom trawling may increase the production of food for demersal fish. Two studies that used stable isotope analyses to examine if a scavenging signature could be detected in demersal fish, found some evidence of the importance of scavenging in the diets of whiting *Merlangius merlangus* and megrim *Lepidorhombus whiffiagonis*, but no effect for a range of other species (Badalamenti *et al.* 2008; Shephard *et al.* 2013). In conclusion, scavenging on carrion generated by trawling makes a positive but small contribution to the diets of demersal fish.

## Sediment resuspension and primary production

Sediment resuspension due to bottom trawling is most significant in deeper areas with softer sediments where levels of natural disturbance due to wave and tidal action are low (Duplisea et al. 2001). Bottom trawling has been shown to enhance sediment resuspension with measured concentrations up to 500 mg l-1 being much larger than the concentrations resuspended by natural events (De Madron et al. 2005; Tjensvoll et al. 2013). Because finer particles will be brought into suspension more quickly and will sink more slowly, trawling modifies the physical properties of the sediment (De Madron et al., 2005; O'Neill and Summerbell 2011). Chronically trawled sediments along the continental slope of the north-western Mediterranean Sea are characterized by significant decreases in organic matter content (Pusceddu et al. 2014). For example, a strong decrease in the mud fraction and an increase in the fine sand fraction was observed over a period of 35 years in the sediments of the Bay of Biscay (Hily et al. 2008). Sediment resuspended as a result of bottom fishing will have a variety of effects including: the release of nutrients held in the sediment (Duplisea et al. 2001), exposure of anoxic layers, release of contaminants, increasing biological oxygen demand (Reimann and Hoffman 1991), smothering of feeding and respiratory organs. Suspension feeders may however also benefit from enhanced levels of POM as shown for scallops Placopecten magellanicus on Georges Bank (Grant et al. 1997).

Resuspension events occurred with sufficient frequency, and the residence time of the resuspended sediment was long enough to provide a consistent nutritional benefit. Deposit feeding benthos may be negatively affected by trawling due to a loss of surficial sediments and a reduction of the food quality (Watling et al. 2001; Mayer et al. 1991). Sediment resuspension by trawling, in particular its effect on particulate organic matter (POM), may have important trophodynamic consequences as it may affect the availability and quality of food for suspension feeding and deposit feeding benthos.

The release of nutrients from the sediment may stimulate primary production, while increased turbidity because of suspended sediment may decrease primary production. Current evidence from models suggests that this may have a fairly limited effect on overall primary production (Allen & Clarke 2007). This evidence shows that bottom trawling can therefore indirectly increase or decrease the amount of food that is available to fish populations.

#### The effect of bottom trawls on fish productivity

In the previous sections we examined the mechanisms; this section examines if there is direct evidence to support the hypothesis that bottom trawling can change the productivity of fish populations. Changes in fish condition, growth and population size may become apparent if the productivity of fish populations is affected by trawling, but changes in fish productivity may be hard to detect because of the high natural variation in recruitment of commercial fish populations.

The body of empirical evidence for these effects is rather limited. Most studies have examined the effect on the condition, growth or length-at-age of flatfish. Even within this taxonomic group, evidence is pointing in opposite directions for different species and populations. In the Celtic Sea, the length-at-age of plaice was lower in more heavily trawled areas on gravel and mud but was higher on sand habitats (Shephard et al. 2010). Plaice in the gravel habitats typically feed on more fragile fauna, such as echinoderms and bivalves, that are more susceptible to trawling. Likewise, in the Irish the condition of plaice was negatively related to trawling intensity (Hiddink *et al.* 2011). In the North Sea, a sand dominated sea, an apparent positive effect of beam trawling on the growth rates of plaice (Rijnsdorp and van Leeuwen 1996) seems to have disappeared in recent years (Beare *et al.* 2013). Beam-trawl effort in the North Sea was positively correlated to length-at-age and growth of sole *Solea solea* (Millner & Whiting 1996; De Veen 1976). This work suggests that flatfish on sand may benefit from light trawling levels, but that higher intensity trawling on more vulnerable habitats will have a negative effect. Two studies in other areas and on other species, found negative correlations between the intensity of bottom trawling and the muscle lipid levels of red mullet *Mullus barbatus* (Lloret *et al.* 2007) and the length distributions of haddock, winter flounder, and Atlantic cod *Gadus morhua* (Smith *et al.* 2013).

On longer time-scales, comparison of the growth patterns between modern (AD 1984–1999) and historical otoliths (AD 1200– 1925) revealed a major increase in growth rate of haddock, whereas growth changes were not observed in saithe *Polachius virens* and only in the smaller size classes of plaice and cod (Bolle *et al.* 2004). These observed growth rate changes in plaice and cod occurred within the 20th century and coincided with increase in trawling impact on the benthos, which may have enhanced the productivity of opportunistic benthic species. However, a simultaneous increase in eutrophication of the North Sea occurred and the effect of trawling and eutrophication are hard to disentangle. Alternatively, a depletion of these stocks may have resulted in more benthic food per fish, and fisheries-induced evolution may have influenced growth rates (Jørgensen *et al.* 2007). Modelling approaches have been used to explain these empirical patterns (Hiddink *et al.* 2008; van Denderen *et al.* 2013). The models show that the interactions between different species of benthic invertebrates (differences in their sensitivity to and recovery from trawling disturbance) and the food selection of fish species (do they eat sensitive or resilient benthos?) are key for understanding the effect of bottom trawling on fish food intake. Van Denderen *et al.* (2013) showed that the ecosystem response to trawling depends on whether the abundance of benthos is top-down or bottom-up controlled. Fishing may result in higher fish abundance when the benthos that is the best-quality fish food is also much more resistant to trawling than non-preferred food. These positive effects occur in bottom-up controlled systems and systems with limited impact of fish feeding on benthos, resembling bottom-up control. Fishing leads to lower yields and fish persistence in all configurations where susceptible benthos are more profitable prey. A model by Hiddink *et al.* (2008) showed that only low levels of trawling may result in an increase in the productivity of small polychaetes, but that higher trawling frequencies result in a lower benthic production in all size classes and functional groups.

In conclusion, the effect of trawling of fish productivity is likely to depend on the species' feeding habits and the environmental conditions. There is a body of evidence that suggests that flatfish living in naturally disturbed sandy habitats may benefit from low levels of bottom disturbance, but that in other species, in other habitats, and at higher levels of trawling fish productivity is negatively affected.

# Model exploration of the indirect effects of bottom fishing

The different indirect effects of trawling that are discussed above have different directions and magnitudes and their interactions may result in unexpected outcomes. There have been few efforts to estimate or model the indirect effect of bottom fishing over the life-cycle of target fish species. Fogarty (2005) constructed a habitat-dependent production model in which the carrying capacity of the target species was reduced by bottom fishing. With fishing disturbance on the habitat, in addition to direct fishing mortality on the target stock, the equilibrium yield was reduced and the maximum yield was obtained at a lower level of fishing effort.

Here we extend this approach with a dynamically coupled model of habitat (H), benthic invertebrate prey (B), and target fish species (F), in order to examine the potential magnitude and implications of these indirect effects. The equations describing this coupled system are:

$$\frac{dH}{dt} = r_H(1 - H) - q_H EH$$
$$\frac{dB}{dt} = r_B(B_{max} - B) - a_F BF - q_B EB$$

$$\frac{dF}{dt} = \gamma a_F BF - PF(a_{PH}H + a_P(1-H)) - \mu_F F - q_F EF$$

Where fish predators are *P* and trawling intensity is *E*. The parameters  $q_H$  and  $q_B$  are the respective effects of trawling on habitat and benthic prey, relative to the catchability of fish  $q_F$  (relative in the sense that when  $q_H$ =1, the effect 'per unit *E*' on habitat equals that on fish). Other parameters are defined in Table 1.

The production of habitat is described as a "semi-chemostat" such that the rate of increase is maximal when H=0. This formulation avoids cyclic dynamics of the coupled system. The habitat carrying capacity is scaled such that H varies between 0 and 1. Benthos is also modeled as a semi-chemostat with  $B_{max}$  scaled relative to habitat. Benthos is preyed on by fish with attack rate coefficient  $a_{r}$ . Fish feed on benthos, and turn it into fish biomass with conversion efficiency  $\gamma$ .

It is assumed that biogenic habitat modifies the strength of the fish-predator interaction (dashed arrow in Fig. 1) such that predators have a 10-fold higher attack rate outside 'habitat' than inside. Thus, if habitat extent is reduced by trawling, predation mortality increases. We assume predator abundance *P* to be constant (in essence, predators become a fixed 'natural mortality' for the fish). We did not include a dynamic equation for predators because the consequences of harvesting predator-prey systems have been well studied (e.g. by Brander and Bennett 1986 and others).

We solved this coupled set of equation over a range of fishing effort, *E*. We also numerically integrated the equations to investigate how the recovery rate of the fish population depends on the rate of habitat recovery. Six scenarios were run; their numbers correspond to the linkages in Fig. 1. Each scenario investigated the consequences of varying the strength of each of the links in turn, while holding the other links constant (Fig. 3).

**Fishing down habitat.** Fishing affects habitat but not the benthic invertebrate prey ( $q_B$ =0). Increasing  $q_H$  decreases substantially the equilibrium yield and the maximum sustainable level of fishing mortality. With  $q_H$ =0.2 yield is already reduced by more than half. Interestingly, the effort level for maximum yield decreases for intermediate levels of  $q_H$  and then increases for high levels of  $q_H$ , at which point the habitat is depleted at the same rate as the fish. At high levels of  $q_H$ , there is no further reduction in fish yield because H=0 and the fish can survive in a disturbed habitat.

**Effect of predator abundance.** In this scenario predator abundance was not modeled explicitly; instead equilibrium predator abundance was decreased sequentially, as would occur with predator fishing. Habitat vulnerability  $q_H$ =1, so with P=1, the purple curve is the same as the yellow one in Scenario 1. As predator abundance declines, equilibrium yield of the target fish species increases. Without predators, the habitat refuge is no longer important.

**Fishing down prey.** In this scenario fishing affects the benthic prey but not the habitat ( $q_H = 0$ ). With increased vulnerability of the benthos to fishing, the maximum yield declines slightly, but the yield curves become much more dome shaped, such that yield is reduced to zero at a much lower effort level. The high sensitivity to benthic disturbance occurs because fish production depends entirely on benthic prey.

**Scavenging.** To simulate the effect of scavenging, a proportion  $f_c$  of the benthos killed by trawling is assumed to be turned into carrion (*C*). Carrion is reduced by fish predation and other decomposition. We add a differential equation for carrion to the system given by

$$\frac{dC}{dt} = f_C q_B EB - a_{FC} FC - \mu_C C$$

where  $a_{FC}$  is the fish attack rate on carrion and  $\mu_C$  is the decomposition rate of carrion in absence of fish. The term  $\gamma a_{FC}FC$ , the carrion intake multiplied by the conversion efficiency, is added to the fish equation as an additional resource. We have assumed that carrion decomposition is relatively rapid ( $\mu_C = 1$ ) and that fish are more effective feeding on carrion than on benthos ( $a_{FC} = 1.5$ ). We vary the fraction of fishing-induced dead benthos biomass that ends up as edible carrion ( $f_C$ ). In this scenario,  $q_B=1$ , such that the blue curve is the same as the yellow curve from the previous scenario. Adding edible carrion to the system somewhat increases the maximum yield, which also occurs at higher trawling intensity. It also allows fish to sustain higher trawling intensity before going extinct.

**Prey needs habitat.** In this scenario the preferred benthic prey are assumed to be habitat dependent by setting the carrying capacity of benthos to  $B_{max} \times H$ . The predator attack rate was set at 0.1 both inside and outside the habitat to isolate the effect of fishing the habitat on the benthos. In this scenario both the maximum yield and the maximum sustainable fishing effort declines sharply with increasing effort for levels of  $q_H$  lower than those in Scenario 1.

**Stock recovery in depleted habitat.** The parameters for this recovery scenario are the same as Scenario 1. Note that  $q_H$ =0.2 depletes the habitat to 0.25. The fish population starts at 1 (<10% of its equilibrium abundance) and then recovers with *E*=0. With increasing initial habitat depletion, the fish stock takes longer to recover because the habitat takes longer to recover.

These scenarios show that bottom trawling can have both negative and positive effects on fish yields. The conversion of benthos to prey for scavengers and the reduction of the abundance of predators both increased yields, while yield declined when fishing affected the habitat of fish and benthos, and the benthos directly. These outputs therefore indicate that it is important to understand the strength of the interactions between prey, habitat, fish and their predators and how these are affected by trawling. The relative importance of these interactions will determine whether their net effect on fish yield is positive or negative.

### Discussion

The evidence presented in the preceding sections illustrates that there are several mechanisms through which bottom trawling can affect the productivity of exploited fish populations. These mechanisms push in different directions with different magnitudes, as discussed below. The objective of this work is to predict which habitats, fisheries, or target species are likely to experience important indirect effects of bottom fishing. Although the empirical evidence to quantify the magnitude of each mechanism is quite limited, some generalizations are possible. Species with a strong dependence on biogenic habitat or species that feed on vulnerable benthic prey are the most likely to be affected by indirect effects of bottom trawling. The general pattern seems to be that the effects on bottom trawling on fish productivity are negative but small relative to the direct

effects of reductions in abundance by exploitation, but that the effects of low levels of trawling could be positive for flatfish on sandy bottoms.

Bottom fisheries that are currently sustainable must be exploiting species that are able to withstand both the direct and indirect effects of exploitation. For species with a strong dependence on biogenic habitat, the indirect effect of bottom fishing would be to shift the equilibrium yield downward with minor changes in the fishing effort at which MSY would be attained (Fig. 3a). There are some historical suggestions that shelf ecosystems supported higher yields prior to the introduction of mechanized bottom fishing (Bolster 2008), but it is difficult to tell whether high historical catches represented higher productivity or simply fishing down large standing stocks. Because bottom trawl fisheries expanded rapidly in the early 20<sup>th</sup> century (Kerby *et al.* 2012), such effects would have occurred before the start of standardized fisheries time series. Some species that are exploited with trawls have experienced population collapses, for example cod *Gadus morhua*, ling *Molva molva* and spurdog *Squalus acanthias* (Cook *et al.* 1997; Choi *et al.* 2004). These species eat benthic invertebrates as juveniles and could be negatively affected when young, but all are piscivores as adults. Nevertheless, the juveniles of these species may depend on habitat complexity for refuges from predation. Based on the estimated rates of fishing mortality, it is much more likely that the direct effects of exploitation caused the declines. However, strong habitat dependence could delay the recovery of a depleted stock, as shown in Fig. 3f.

If the predators of the target species are also fished, habitat becomes less important as a refuge from predation. As shown with the heuristic model, depleting the predators can result in a yield curve that is equivalent to the case with no effect of bottom fishing on habitat ( $q_H$ =0 in Fig. 3). This could be the current situation for heavily depleted fish communities. If so, recovery of predator populations would also require recovery of biogenic habitat to reduce predation on the target fish stock.

#### Effects of bottom trawling on benthic prey resources

Exploitation of a target fish populations always results in a decrease in the population size. According to fisheries theory, the subsequent reduction in competition for resources leads to an increased growth rate of the remaining fish population, resulting in a surplus production of fish that can be sustainably harvested. Any reductions in the availability of benthic food and refuge for commercial fish as a result of bottom trawling are therefore occurring simultaneous to a decline in the requirement for these resources.

The interplay between these two processes is illustrated with the heuristic model. As the target fish stock is reduced by fishing, predation mortality on the benthos ( $a_FBF$ ) diminishes, thereby increasing the per capita production of benthos and fish. This increase in per capita production is countered by the direct effect of fishing on the benthos ( $q_BEB$ ). As the vulnerability of benthos to fishing increases, the yield curve for fish becomes increasingly narrow. The maximum yield declines only slightly because the benthic productivity is maintained but the fishing effort for MSY and the maximum sustainable fishing effort decline markedly. This mechanism would imply that a bottom trawl fishery for the target fish species could sustain a lower level of fishing mortality than a fishing gear that didn't impact the benthos, but that the equilibrium yield would be similar for both fisheries. Such an effect on fishing mortality reference points would be difficult to distinguish, given that it would have occurred early in the development of the trawl fishery.

Species that have sustained exploitation with bottom trawls for decades, such as plaice *Pleuronectes platessa*, may have benefited from trawling though increases in their food supply, while having little reliance on complex refuges as they bury in the sediment for taking cover (Gibson 1994; Brown and Trebilco 2014). The occurrence of density-dependent growth in some benthivorous fish, such as haddock *Melanogrammus aeglefinus* on Georges Bank (Brodziak *et al.* 2008), suggests that the per capita availability of prey resources increases when the fish stock declines. In this case, the reduction of predation on benthos outweighs the direct mortality of the fishing gear on benthos. However, cases of density-dependent growth appear to be rare for bottom-trawled species. Lorenzen and Enberg (2002) found evidence for density-dependent growth in only 2 out of 7 bottom-trawled fish stocks, while they found evidence for density-dependent growth in 7 of 9 other fish stocks.

Using data from the North Sea, Heath (2005) showed that the depletion of demersal fish species may have released the benthos from predation pressure, leading to an increase in benthic production. A complete assessment of how benthic food production changes with exploitation requires a quantification of benthic production dynamics including any top-down effects of fish predation on benthos. Most studies that have examined the effect of bottom trawling on benthic production have used production using production-to-biomass ratios to convert measured body sizes into production estimates (e.g. Hiddink *et al.* 2006), but such an approach is not suitable for detecting these subtle effects because it cannot capture the effect of density-dependent growth on production. Instead, benthic production will need to be measured using repeated sampling for each benthic species present in the community separately.

The effect of bottom fishing on benthic prey is mitigated to some extent if fish scavenge on the prey killed by bottom trawls. The empirical studies indicate that scavenging on carrion generated by bottom trawling makes a small but positive contribution to the diets of demersal fish. Inclusion of scavenging in the heuristic model increased equilibrium fish yield only slightly but extended the range of sustainable fishing effort (Fig. 3d). Some benthic prey species are associated with biogenic habitat. Examples include species of shrimp, decorator crabs, and tubiculous polychaetes that live in mussel beds (Collie *et al.* 2005). In this case, it is the benthic prey not the target fish species that depend on habitat cover. Both the equilibrium yield (as in Case 1) and the fishing effort for MSY (as in Case 3) decline with increased habitat vulnerability to fishing.

Bottom fishing affects fish populations and benthic fauna at different spatial scales because fish are more mobile than their benthic prey. Fishing reduces fish abundance at the scale of the population, while effects on the benthos are local, at the scale of a trawl. Demersal fish feed over areas of 10s of km integrating over prey patches. Since bottom fishing is patchy over these spatial scales, fish can also integrate over disturbed and undisturbed areas. This may be one reason that stomach fullness does not vary for fish caught in disturbed and undisturbed areas (Dell *et al.* 2013; Johnson *et al.* 2015). Modelling studies of the effects of bottom trawling on fish feeding (Hiddink *et al.* 2008; van Denderen *et al.* 2013, this study) have not accounted for spatial patchiness. As a result, the mechanisms illustrated by the models are likely to be attenuated by spatial variability. Studies of fish movement suggest that some demersal fish species move relatively short distances while foraging, compared with their longer seasonal migrations (Dunn and Pawson 2002; Hunter *et al.* 2009). Recent studies that have sampled fish diets and benthic prey resources on spatial scales that are relevant to fish feeding (Smith et al. 2013, Johnson et al. 2015) do find differences in diet and growth across disturbance gradients. Evidence is accumulating that bottom trawling can affect fish feeding, but the magnitude of this effect is attenuated by spatial patchiness in trawling and prey resources.

#### Future research to support management decisions

From a research perspective, there is a need to study the mechanistic links between fish and physical attributes of their habitat to go beyond simple habitat associations. In situ tracking of fish in areas of different trawling activity is needed to measure the foraging ranges of demersal fish and whether they may spend more time in high-quality habitats. Fish that feed in areas disturbed by bottom fishing may spend more time foraging or consume prey with lower energy content, even when maintaining stomach fullness. Laboratory experiments are therefore needed on effects of prey densities and energy quality on foraging effort and behavior.

A major unresolved question is whether food availability per fish will increase or decrease with bottom trawling? In addition to this question, we need empirical evidence to test if there is ever an increase in food abundance for fish at low levels of trawling at local scales. A third challenge is to study how the density-dependence of growth varies with different levels of trawling intensity for benthivorous fish. This would elucidate how the interaction of the depletion of food sources of fish by trawling and reduction in the predation pressure on benthos by depletion of the fish affect fish growth. Such an analysis will show whether or not exploitation with trawls leads to increase in growth that is anticipated in fisheries models; if it does not this is a sign that trawling erodes the ability of the ecosystem to support the fishery.

The impacts and consequences of bottom trawling depend on the spatial scale and intensity of fishing, the habitats affected and the objectives of conservation and fisheries management. We show that current debate would be better informed and contribute more to management if studies of predominantly local impacts could be scaled-up to assess their collective effects on populations, fisheries and ecosystems. Numerous trawl-impact studies, conducted at the scale of individual tows, have adequately demonstrated the mechanism of seabed disturbance. Trawl-impact studies now need to be conducted at the scale of the fishery, in order to identify thresholds for acceptable intensities and distributions of disturbance given different management and conservation goals.

#### Conclusions

In conclusion, bottom trawling causes a high level of mortality to benthic fauna, especially emergent epifauna. In most cases, the indirect effects of bottom fishing on target fish species seem small compared with the direct effects. Historically, trawling may have modified habitat and reduced the carrying capacity. For fish species that depend on benthic epifauna for food and shelter, productivity and hence sustainable harvest may decline with increasing levels of bottom fishing disturbance. In some cases, these disturbance effects can be traced to changes in the feeding and growth of demersal flatfish. In most cases these indirect effects are small compared with the direct mortality cause by fishing. A likely possible explanation for this is that the distribution of fishing effort is very patchy—small fractions of fishing grounds are heavily fished, while large fractions are lightly fished or unfished. The indirect effects of bottom fishing are therefore also likely to be localized, for example to flatfish species living on vulnerable habitats. This would suggest that management measures that minimize the footprint of fishing will lead to higher yields than measures that spread fishing activity more widely and evenly across the seabed.

### References

- Allen, J.I. and Clarke, K.R. (2007) Effects of demersal trawling on ecosystem functioning in the North Sea: a modelling study. *Marine Ecology Progress Series*, **336**, 63-75.
- Auster, P.J. and Langton, R.W. (1999) The effects of fishing on fish habitat. American Fisheries Society Symposium 22, 150-187.
- Auster, P.J., Malatesta, R.J. and Donaldson, C.L.S. (1997) Distributional responses to small-scale habitat variability by early juvenile silver hake, *Merluccius bilinearis*. *Environmental Biology of Fishes* **50**, 195-200.
- Badalamenti, F., Sweeting, C.J., Polunin, N.V.C., Pinnegar, J., D'Anna, G. and Pipitone, C. (2008) Limited trophodynamics effects of trawling on three Mediterranean fishes. *Marine Biology*, **154**, 765-773.
- Beare, D., Rijnsdorp, A.D., Blaesberg, M. *et al.* (2013) Evaluating the effect of fishery closures: lessons learnt from the Plaice Box. *Journal of Sea Research*, **84**, 49-60.
- Bolle, L.J., Rijnsdorp, A.D., van Neer, W., et al. (2004) Growth changes in plaice, cod, haddock and saithe in the North Sea: a comparison of (post-) medieval and present-day growth rates based on otolith measurements. *Journal of Sea Research*, 51, 313-328.
- Bolster, W.J. (2008) Putting the ocean in Atlantic history: maritime communities and marine ecology in the northwest Atlantic, 1500-1800. *American Historical Review*, **113**, 9-47.
- Bozzano, A. and Sardà, F. (2002) Fishery discard consumption rate and scavenging activity in the northwestern Mediterranean Sea. *ICES Journal of Marine Science*, **59**, 15-28.
- Brander, K., and Bennet, D.B. (1986). Interactions between Norway lobster (*Nephrops norvegicus*) and cod (*Gadus morhua*) and their fisheries in the Irish Sea. *Canadian Special Publication of Fisheries and Aquatic Sciences*, **92**, 269-281.
- Brodziak, J., Traver, M.L. and Col, L.A. (2008) The nascent recovery of the Georges Bank haddock stock. *Fisheries Research*, **94**, 123-132.
- Brown, C.J., and Trebilco, R. (2014) Unintended cultivation, shifting baselines, and conflict between objectives for fisheries and conservation. *Conservation Biology* 28, 677-688.
- Collie, J.S., Hall, S.J., Kaiser, M.J. and Poiner, I.R. (2000) A quantitative analysis of fishing impacts on shelf-sea benthos. *Journal of Animal Ecology* **69**, 785-798.
- Collie, J.S., Hermsen, J.M. Valentine, P.C., and Almeida, F.P. (2005) Effects of fishing on gravel habitats: assessment and recovery of benthic megafauna on Georges Bank. In: Benthic habitats and the effects of fishing (eds. P.W. Barnes and J.P. Thomas). *American Fisheries Society Symposium* 41, 325-343.

Cook, R.M., Sinclair, A.and Stefansson, G. (1997) Potential collapse of North Sea cod stocks. Science 385, 521-522.

- Choi, J.S., Frank, K.T., Leggett, W.C., and Drinkwater, K. (2004) Transition to an alternate state in a continental shelf ecosystem. *Canadian Journal of Fisheries and Aquatic Sciences* **61**, 505-510.
- Daan, N., Gislason, H., Pope, J.G. and Rice, J.C. (2005) Changes in the North Sea fish community: evidence of indirect effects of fishing? *ICES Journal of Marine Science* **62**, 177-188.kj
- De Madron, X. D., Ferre, B., Le Corre, G. *et al.* (2005) Trawling-induced resuspension and dispersal of muddy sediments and dissolved elements in the Gulf of Lion (NW Mediterranean). *Continental Shelf Research* **25**, 2387-2409.
- De Veen, J.F. (1976) On changes in some biological parameters in the North Sea sole (*Solea solea* L.). *Journal du Conseil* **37**, 60-90.

- Dell, Q., Griffiths, S.P., Tonks, M.L *et al.* (2013) Effects of trawling on the diets of common demersal fish by-catch of a tropical prawn trawl fishery. *Journal of Fish Biology* **82**, 907-926.
- Demestre, M., Sanchez, P. and Kaiser, M.J. (2000) The behavioural response of benthic scavengers to otter trawling disturbance in the Mediterranean. In: The effects of trawling on non target species and habitats: biological, conservation and socioeconomic issues (eds. M.J. Kaiser and S.J. De Groot). Blackwell Science.
- Duplisea, D., Jennings, S., Malcolm, S., Parker, R. and Sivyer, D. (2001) Modelling potential impacts of bottom trawl fisheries on soft sediment biogeochemistry in the North Sea. *Geochemical Transactions* **2**, 112-117.
- Dunn, M. and Pawson, M. (2002) The stock structure and migrations of plaice populations on the west coast of England and Wales. *Journal of Fish Biology* **61**, 360-393.
- Engel, J. and Kvitek, R. (1998) Effects of otter trawling on a benthic community in Monterey Bay National Marine Sanctuary. *Conservation Biology* **12**, 1204-1214.
- Fogarty, M.J. (2005). Impacts of fishing activities on benthic habitat and carrying capacity: approaches to assessing and managing risk. In: Benthic habitats and the effects of fishing (eds. P.W. Barnes and J.P. Thomas). *American Fisheries Society Symposium* **41**, 769-784.
- Food and Agricultural Organization (FAO) (2009) The state of world fisheries and aquaculture 2008 (Sofia) Rome. 176p.
- Gallaway, B.J. and Cole, J.G. (1999) Reduction of juvenile red snapper bycatch in the US Gulf of Mexico shrimp trawl fishery. *North American Journal of Fisheries Management* **19**, 342-355.
- Garthe, S., Camphuysen, K. and Furness, R.W. (1996) Amounts of discards by commercial fisheries and their significance as food for seabirds in the North Sea. *Marine Ecology Progress Series* **136**, 1-11.
- Gibson, R.N. (1994) Impact of habitat quality and quantity on the recruitment of juvenile flatfishes. *Netherlands Journal of Sea Research* **32**, 191-206.
- Gotceitas, V. and Brown, J.A. 1993. Substrate selection by juvenile Atlantic cod (*Gadus morhua*): effects of predation risk. *Oecolgia* **93**, 31-37.
- Grant, J., Cranford, P. and Emerson, C. (1997) Sediment resuspension rates, organic matter quality and food utilization by sea scallops (*Placopecten magellanicus*) on Georges Bank. *Journal of Marine Research* **55**, 965-994.
- Gregory, R.S. and Anderson, J.T. (1997) Substrate selection and use of protective cover by juvenile Atlantic cod *Gadus morhua* in inshore waters of Newfoundland. *Marine Ecology Progress Series* **146**, 9-20.
- Groenewold, S. and Fonds, M. (2000) Effects of benthic scavengers of discards and damaged benthos produced by the beamtrawl fishery in the southern North Sea. *ICES Journal of Marine Science* **57**, 1395-1406.
- Heath, M.R. (2005) Changes in the structure and function of the North Sea fish foodweb, 1973-2000, and the impacts of fishing and climate. *ICES Journal of Marine Science* **62**, 847-868.
- Hiddink, J.G., Jennings, S., Kaiser, M.J., Queirós, A.M., Duplisea, D.E. and Piet, G.J. (2006) Cumulative impacts of seabed trawl disturbance on benthic biomass, production and species richness in different habitats. *Canadian Journal of Fisheries and Aquatic Sciences* **63**, 721-736.
- Hiddink, J.G., Johnson, A.F., Kingham, R. and Hinz, H. (2011) Could our fisheries be more productive? Indirect negative effects of bottom trawl fisheries on fish condition. *Journal of Applied Ecology* **48**, 1441-1449.
- Hiddink, J.G., Rijnsdorp, A. and Piet, G. (2008) Can bottom trawling disturbance increase food production for a commercial fish species? *Canadian Journal of Fisheries and Aquatic Science* **65**, 1393-1401.

- Hill, B.J. and Wassenberg, T.J. (2000) The probable fate of discards from prawn trawlers fishing near coral reefs: a study in the northern Great Barrier Reef, Australia. *Fisheries Research* **48**, 277-286.
- Hily, C., Le Loc'h, F., Grall, J. and Glemarec, M. (2008) Soft bottom macrobenthic communities of North Biscay revisited: Longterm evolution under fisheries-climate forcing. *Estuarine Coastal and Shelf Science* **78**, 413-425.
- Hinz H., Prieto, V. and Kaiser, M.J. (2009) Trawl disturbance on benthic communities: chronic effects and experimental predictions. *Ecological Applications* **19**, 761–773.
- Hunter, E., Cotton, R., Metcalfe, J. and Reynolds, J. (2009) Large-scale variation in seasonal swimming patterns of plaice in the North Sea. *Marine Ecology Progress Series* **392**, 167-178.
- Jenkins, S., Beukers-Stewart, B., and Brand, A. (2001) Impact of scallop dredging on benthic megafauna: a comparison of damage levels in captured and non-captured organisms. *Marine Ecology Progress Series* **215**, 297-301.
- Jennings, S. and Kaiser, M. J. 1998. The effects of fishing on marine ecosystems. Advances in Marine Biology 34, 201-352.
- Jennings, S., Nicholson, M.D., Dinmore, T.A., and Lancaster, J. (2002) The effect of chronic trawling disturbance on the production of infaunal communities. *Marine Ecology Progress Series* **243**, 251-260.
- Johnson, A.F, Gorelli, G., Jenkins, S.R., Hiddink, J.G. and Hinz, H. (2015) Effects of bottom trawling on fish foraging and feeding. *Proceedings of the Royal Society B: Biological Sciences* **282** 10.1098/rspb.2014.2336.
- Jørgensen, C., Enberg, K., Dunlop, E.S., et al. (2007) Managing evolving fish stocks. Science 318, 1247-1248.
- Kaiser, M.J. and Hiddink, J.G. (2007) Food subsidies from fisheries to continental shelf benthic scavengers: are they important? *Marine Ecology Progress Series* **318**, 267-276.
- Kaiser, M.J. and Ramsay, K. (1997) Opportunistic feeding by dabs within areas of trawl disturbance: Possible implications for increased survival. *Marine Ecology Progress Series* **152**, 307-310.
- Kaiser, M.J. and Spencer, B.E. (1994) Fish scavenging behaviour in recently trawled areas. *Marine Ecology Progress Series* **112**, 41-49.
- Kaiser, M.J. and Spencer, B.E. (1995) Survival of by-catch from a beam trawl. Marine Ecology Progress Series 126, 31-38.
- Kaiser, M.J. and Spencer, B.E. (1996) Behavioural responses of scavengers to beam trawl disturbance. In: Aquatic predators and their prey (eds. S.P.R. Greenstreet and M.L. Tasker), pp. 116-123. Fishing News Books.
- Kaiser, M.J., Clarke, K.R., Hinz, H., Austen, M.C.V., Somerfield, P.J. and Karakassis, I. (2006) Global analysis and prediction of the response of benthic biota to fishing. *Marine Ecology Progress Series* **311**, 1-14.
- Kerby, K., Cheung, W.L. and Engelhard, G.H. (2012) The United Kingdom's role in North Sea demersal fisheries: a hundred year perspective. *Reviews in Fish Biology and Fisheries* **22**, 621-634
- Lambert, G.I., Jennings, S., Hiddink, J.G., Hintzen, N.T., Hinz, H., Kaiser, M.J. and Murray, L.G. (2012) Implications of using alternative methods of vessel monitoring system (VMS) data analysis to describe fishing activities and impacts. *ICES Journal of Marine Science* **69**, 682-693.
- Lindholm, J.B., Auster, P.J. and Kaufman, L.S. (1999) Habitat-mediated survivorship of juvenile (0-year) Atlantic cod *Gadus* morhua. Marine Ecology Progress Series **180**, 247-255.
- Lindholm, J.B., Auster, P.J., Ruth, M. and Kaufman, L. (2001) Modeling the effects of fishing and implications for the design of marine protected areas: juvenile fish responses to variations in seafloor habitat. *Conservation Biology* **15**, 24-437.

- Lindholm, J., Gleason, M., Kline, D., Clary, L., Rienecke, S., Cramer, A., and Los Huertos, M. (2014) Ecological effects of bottom trawling on the structural attributes of fish habitat in unconsolidated sediments along the central California outer continental shelf. *Fishery Bulletin* **113**, 82-96.
- Link, J.S. and Almeida, F.P. (2002) Opportunistic feeding of longhorn sculpin (*Myoxocephalus octodecemspinosus*): Are scallop fishery discards an important food subsidy for scavengers on Georges Bank? *Fishery Bulletin* **100**, 381-385.
- Lloret, J., Demestre, M. and Sánchez-Pardo, J. (2007) Lipid reserves of red mullet (Mullus barbatus) during pre-spawning in the northwestern Mediterranean. *Scientia Marina* **71**, 269-277.
- Lorenzen , K., and Enberg, K. (2002) Density-dependent growth as a key mechanism in the regulation of fish populations: evidence from among-population comparisons. *Proceedings of the Royal Society B: Biological Sciences* **269**(1486), 49-54.
- Lough, R.G., Valentine, P.C., Potter, D.C., Auditore, P.J., Bolz, G.R., Neilson, J.D., and Perry, R.I. (1989) Ecology and distribution of juvenile cod and haddock in relation to sediment type and bottom currents on eastern Georges Bank. *Marine Ecology Progress Series* **56**, 1-12.
- Mayer, L.M., Schick, D.F., Findlay, R.H. and Rice, D.L. (1991) Effects of commercial dragging on sedimentary organic matter. *Marine Environmental Research* **31**, 249-261.
- Millner, R.S. and Whiting, C.L. (1996) Long-term changes in growth and population abundance of sole in the North Sea from 1940 to the present. *ICES Journal of Marine Science* **53**, 1185-1195.
- O'Neill, F. G. and Summerbell, K. (2011) The mobilisation of sediment by demersal otter trawls. *Marine Pollution Bulletin* 62, 1088-1097.
- Pusceddu, A., Bianchelli, S., Martin, J., Puig, P., Palanques, A., Masque, P. and Danovaro, R. (2014) Chronic and intensive bottom trawling impairs deep-sea biodiversity and ecosystem functioning. *Proceedings of the National Academy of Sciences of the United States of America* **111**, 8861-8866.
- Reimann, B. and Hoffman, E. (1991) Ecological consequences of dredging and bottom trawling in the Limfjord, Denmark. *Marine Ecology Progress Series* 69, 171-178.
- Rijnsdorp, A.D., Vingerhoed, B. (2001) Feeding of plaice *Pleuronectes platessa* L. and sole *Solea solea* (L.) in relation to the effects of bottom trawling. *Journal of Sea Research* **45**, 219-229.
- Rijnsdorp, A.D. and van Leeuwen, P.I. (1996) Changes in growth of North Sea plaice since 1950 in relation to density, eutrophication, beam-trawl effort, and temperature. *ICES Journal of Marine Science* **53**, 1199-1213.
- Rumohr, H. and Krost, P. (1991) Experimental evidence of damage to benthos by bottom trawling with special reference to *Arctica islandica. Meeresforschung* **33**, 340-345.
- Sainsbury, K. J. (1991). Application of an experimental approach to management of a tropical multispecies fishery with highly uncertain dynamics. *ICES Marine Science Symposium* **193**, 301-320.
- Sainsbury, K.J., Campbell, R.A., Lindholm, R., and Whitelaw, A.W. (1997) Experimental management of an Australian multispecies fishery: examining the possibility of trawl-induced habitat modification. In: Global trends: fisheries management (eds. K. Pikitch, D.D. Huppert and M.P. Sissenwine) American Fisheries Society Symposium 20, 107-112.
- Sainte-Marie, B. and Hargrave, B.T. (1987) Estimation of scavenger abundance and distance of attraction to bait. *Marine Biology* **94**, 431-443.
- Shephard, S., Brophy, D. and Reid, D. (2010) Can bottom trawling indirectly diminish carrying capacity in a marine ecosystem? *Marine Biology* **157**, 2375-2381.

- Shephard, S., Minto, C., Zoelck, M., Jennings, S., Brophy, D. and Reid, D. (2013) Scavenging on trawled seabeds can modify trophic size structure of bottom-dwelling fish. *ICES Journal of Marine Science* **71**, 398-405.
- Shucksmith, R., Hinz, H., Bergmann, M., and Kaiser, M.J. (2006) Evaluation of habitat use by adult plaice (*Pleuronectes platessa* L.) using underwater video survey techniques. *Journal of Sea Research* **56**, 317-328.
- Skov, H. and Durinck, J. (2001) Seabird attraction to fishing vessels is a local process. *Marine Ecology Progress Series*, 214, 289-298.
- Smith, B.E., Collie, J.S. and Lengyel, N.L. (2013) Effects of chronic bottom fishing on the benthic epifauna and diets of demersal fishes on northern Georges Bank. *Marine Ecology Progress Series* **472**, 199-217.
- Tjensvoll, I., Kutti, T., Fossa, J.H. and Bannister, R.J. (2013) Rapid respiratory responses of the deep-water sponge *Geodia barretti* exposed to suspended sediments. *Aquatic Biology* **19**, 65-73.
- Tupper, M. and Boutilier, R.G. (1995) Effects of habitat on settlement, growth, and postsettlement survival of Atlantic cod (*Gadus morhua*). *Canadian Journal of Fisheries and Aquatic Sciences* **52**, 1834-1841.
- van Denderen, P.D., van Kooten, T. and Rijnsdorp, A.D. (2013) When does fishing lead to more fish? Community consequences of bottom trawl fisheries in demersal food webs. *Proceedings of the Royal Society B: Biological Sciences* **280**, 20131883. http://dx.doi.org/10.1098/rspb.2013.1883
- Valentinsson, D., and Ulmestrand, M. (2008) Species-selective *Nephrops* trawling: Swedish grid experiments. *Fisheries Research* **90**, 109-117.
- Watling, L., Findlay, R.H., Mayer, L.M. and Schick, D.F. (2001) Impact of a scallop drag on the sediment chemistry, microbiota, and faunal assemblages of a shallow subtidal marine benthic community. *Journal of Sea Research* **46**, 309-324.
- Ward, P. and Myers, R.A. (2005) Shifts in open-ocean fish communities coinciding with the commencement of commercial fishing. *Ecology* **86**, 835–847.

Parameter	Value	Meaning	
r <sub>H</sub>	0.1	Habitat growth rate	
r <sub>B</sub>	1	Benthic invertebrate prey growth rate	
B <sub>max</sub>	5	Maximum benthic prey abundance	
<i>a<sub>F</sub></i>	1	Attack rate of fish on benthic prey	
γ	0.5	Conversion efficiency	
Ρ	0.1, 0.2, 0.5, 1	Predator abundance	
a <sub>PH</sub>	0.1	Predator attack rate on fish inside habitat	
<b>a</b> <sub>P</sub>	1	Predator attack rate on fish outside habitat	
Ε	varied	Trawling effort	
$q_{\scriptscriptstyle H}$	0, 0.2, 1, 2	Trawling relative effect on habitat	
$q_{\scriptscriptstyle B}$	0, 0.2, 1, 2	Trawling relative effect on benthic prey	
$q_{\scriptscriptstyle F}$	1	Trawling relative effect on fish	
$\mu_{F}$	0.1	Fish background mortality rate	
<i>f</i> <sub>c</sub>	0,0.2,0.5,1	Fraction of dead benthos consumed as carrion	

Table 1: Parameter values of the habitat-benthos-fish model and their interpretation

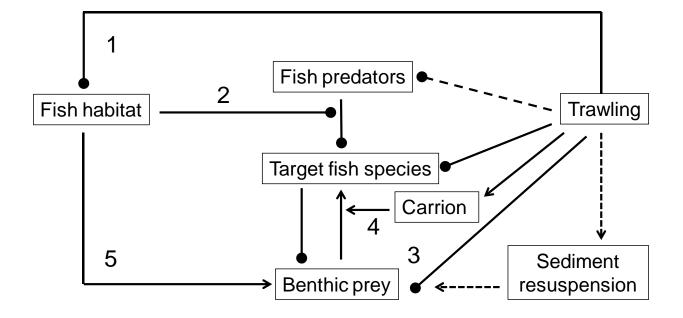
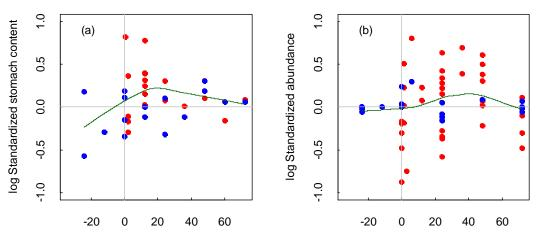


Figure 1. Schematic representation of the effects of trawling on different components of the ecosystem reviewed in this study. Solid lines are the links included in the habitat-benthos-fish model; broken lines are discussed in the paper but not included in the model. Arrows depict positive effects; lines with circles depict negative effects. Numbers correspond to the model scenarios.



Time relative to trawling (h)

Figure 2. The relative changes in abundance (a) and stomach content (b) of fish before and after bottom trawling. Blue points indicate samples before trawling and in control areas, while red points indicate samples after trawling in the trawled area. The black line is the fitted loess smoother through the before-trawling points and red aftertrawling points.

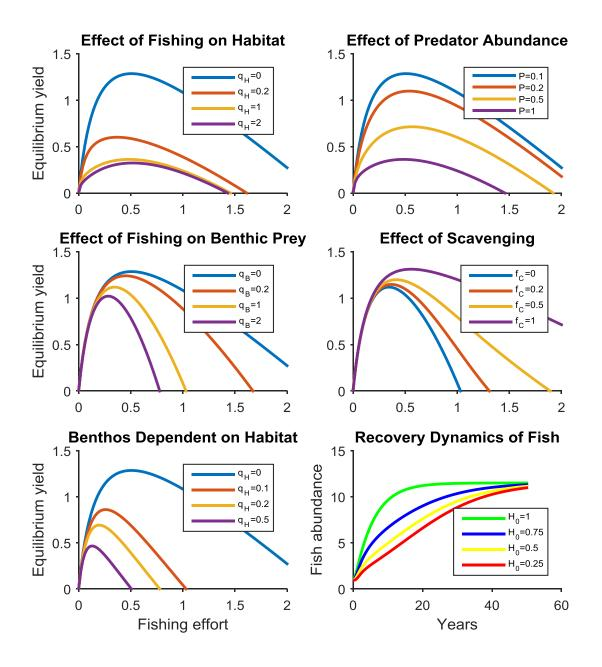


Figure 3: Equilibrium fish yield as a function of Fishing effort for the numbered scenarios of the effects of bottom fishing. The bottom right panel shows the recovery dynamics of fish starting from a depleted level with various levels of habitat depletion.